

260W-25018-SFR 800V Marine Set

150 kW drive set for marine application Art.-No.: 1758



KEY FEATURES

- Interior permanent magnet synchronous machine
- 800V 3-phase motor controller
- Water-cooled
- Specially suitable for outboards to replace gasoline engines
- Double shaft end with screw flange possible
- High efficiency over a wide speed range

ENGIRO GmbH · Rathausstraße 10 · 52072 Aachen · Germany Tel. +49-241-56816-60 · E-Mail: engineering@engiro.de · www.engiro.de

Table of Content



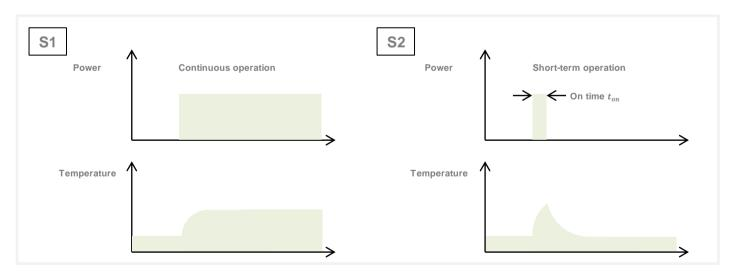
Section	Page
Operating Range	3
Additional Data	4
Certifications	5
Performance Plots	6
Technical Drawings	7
Delivery Content	9

To be noted:

The information in this technical data sheet is based on our current knowledge and experience. Due to the wide range of possible influences during application, they do not exempt the processor and user from carrying out their own tests and trials. Although the suitability for a specific application can be estimated from our information, a legally binding assurance is by no means possible. Depending on the individual case, we recommend consultation with us. Any industrial property rights and applicable laws must be observed by the recipient of our products on his own responsibility.



Characteristic Operation Points ¹⁾ (cooling as specified on next page)						
		S1	S2	S2		
Feasible operation time	t _{on}	continuous	30 min	60 sec		
Torque	Т	633	690	920	Nm	
Power	Р	150	163	192	kW	
Phase rms-current (AC)	I _{rms}	200	215	300	А	
Battery current (DC)	I _{DC}	226	249	300	А	
Battery voltage (DC)	U _{DC}	700	700	700	V	
Speed	n	2260	2260	2000	rpm	
Electric frequency	f _{el}	188	188	171	Hz	
Set Efficiency	η_{tot}	95	95	92	%	
Maximum Operating Range						
		Min.	Nom.	Max.		
Torque	T _{max}	-	633	920	Nm	
Power	P _{max}	-	150	192	kW	
Phase rms-current (AC)	I _{rms,max}	-	200	300 ²⁾	А	
Battery current (DC)	I _{DC,max}	-	226	300 ²⁾	А	
Battery voltage (DC)	U _{max}	260 ³⁾	700	8003)	V	
Speed	<i>n</i> _{max}	-	2260	37404)	rpm	
Electric frequency	f _{el,max}	-	188	312	Hz	



Defined Range only valid for a power factor of 1 at DC input Peak rating for max. 60 seconds on time 1)

2)

Derating @ 260-450V and >800V 3)

4) Higher speeds available upon request. A detailed discussion of the functional safety concept of the vehicle is required.

Additional Data



		Additional Data			
		Motor	Inverter		
Weight (w/o cables)		137	10	kg	
Rotor mome	nt of inertia	0.153	-	kg*m²	
Allowed rang	ge of ambient temperature	-20 +85	-40 +90	°C	
Cooling	Advised medium (OAT Coolants)	water/glycol - 50/50 TL 774-D/F VIN 878389 MAN 324 SNF MTL 5048			
	Flow rate	>14	8-12	l/min	
	Inlet temperature	$\leq 60^{1)}$	≤ 45	°C	
	Pressure drop	0.25-0.5	nom. 0.25	bar	
	Maximum pressure	2	2.5	bar	
	Cooling channel volume	2.16	0.5	I.	
DC link capa	citance		240	μF	
Temperature	emonitoring	1 x KTY84-130	Internal		
Rotation dire	ection	freely controllable via CAN-Bus			
		Ports			
Power terminals		2-Phase H			
Signal conne	ectors				
Cooling connectors		inner Ø 15			
		Control and Communication	on		
Туре		Slave			
		Speed/Torque Control freely controllable via interface			
CAN Bus	Symbol/Baud rate	250/500 kbaud/s			
	Technology	CAN 2.0, J1939 like			
Torque Ram	р	Safety limits can be set in inverter by ENGIRO.			
Speed Ramp)	Safety limits can be set in inverter by ENGIRO.			

1) Derating for $T_{coolant} > 45^{\circ}C$

Certifications



Certifications				
	Motor	Inverter		
Type approval	CE, EN 60034	-		
Environmental	Prepared for ISO 9227	-		
Protection grade	ISO 20653 IP6k9k ²⁾	ISO 20653 IP67		
Vibrations	Prepared for ISO 16750-3	ISO 16750-3		
EMC	-	CISPR25, ECE R10 ¹⁾		
Functional safety		Designed for ISO 26262 up to ASIL-C		
Custion tariff number	8501 5381	8504 4088		

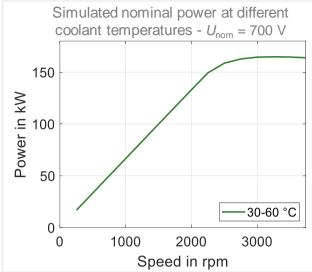
1) Available upon request.

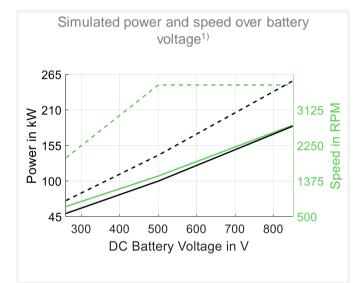
2) Please note that the IP6K9K rating is only valid if the machine is installed with suitable cable glands and an appropriate sealed interface at the drive side of the motor (flange and/or shaft). Please contact ENGIRO for further questions. / Only applies to SFR Variant /

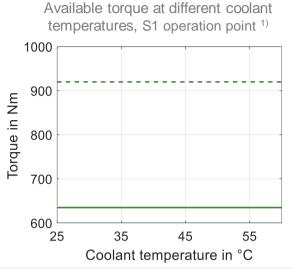
Performance Plots



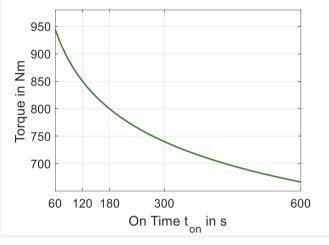


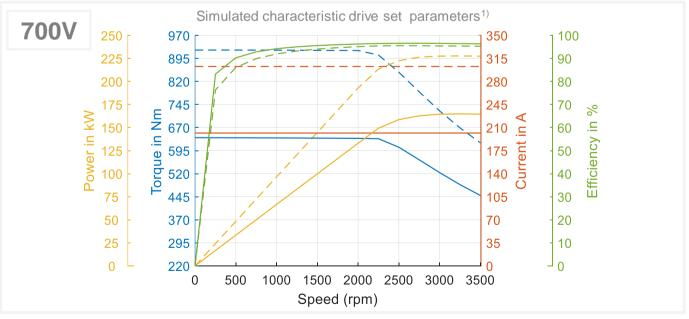






Torque over feasible maximum on time, S2 operation cycles - 45°C coolant temperature



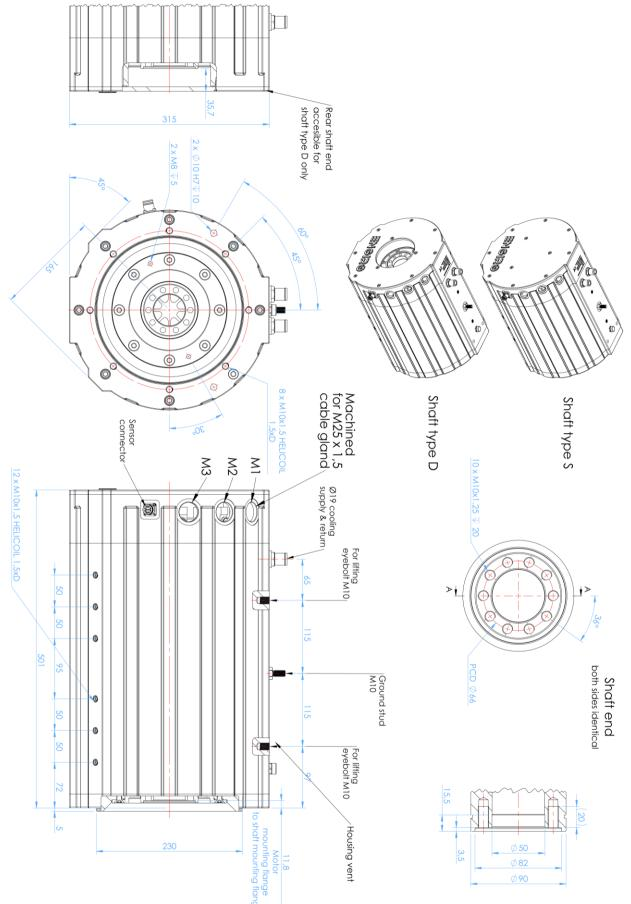


¹⁾ solid lines: continuous; dashed lines: maximum;

260W-25018-SFR 800V Marine Set

Technical Drawings



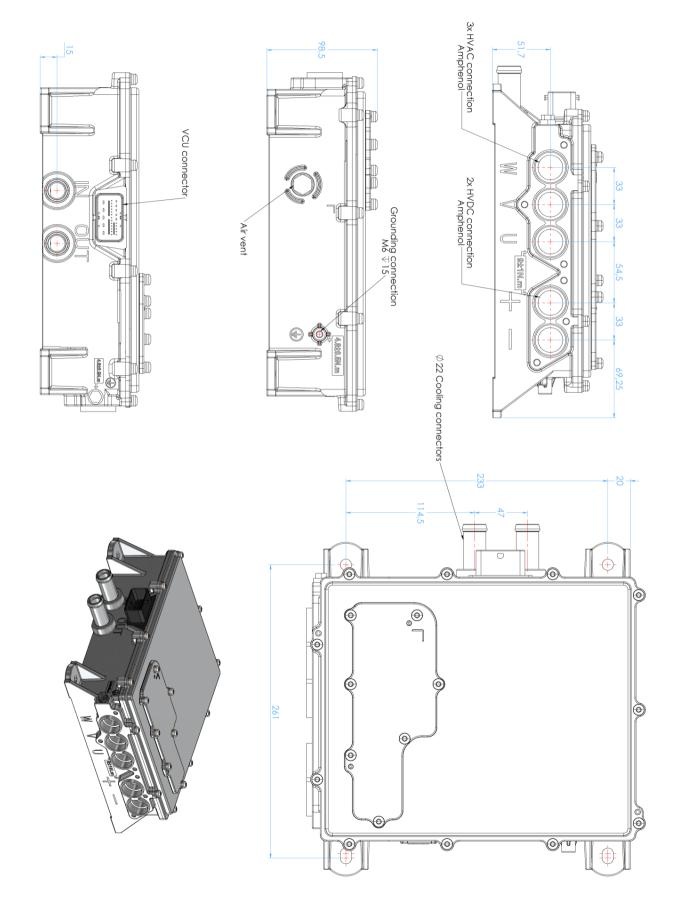


Data, including specifications, contained within this document are summary in nature and subject to change at any time without notice and are intended for general information only. Call for latest revision. All brand names and product names referenced are trademarks, registered trademarks, or trade names of their respective holders.

Page: 7 Version: 010 ENGIRO GmbH · Rathausstraße 10 · 52072 Aachen · Germany Tel. +49-241-56816-60 · E-Mail: engineering@engiro.de · www.engiro.de

Technical Drawings





Data, including specifications, contained within this document are summary in nature and subject to change at any time without notice and are intended for general information only. Call for latest revision. All brand names and product names referenced are trademarks, registered trademarks, or trade names of their respective holders.

Page: 8 Version: 010 ENGIRO GmbH · Rathausstraße 10 · 52072 Aachen · Germany Tel. +49-241-56816-60 · E-Mail: engineering@engiro.de · www.engiro.de



260W-25018-SFR 800V Set						
Item description				Article number		
Available	A: flange	B: shaft	C: position sensor	Component	Set	
Motor Variants	B: resolver		R: resolver	260W_25018_SFR	1758	
ENGIRO 800V 3-phase motor controller 200/300 A w/o HV-AUX for 260W (gain 0,29)			1592	1x		
Amphenol AC port 3 x 35mm ² Leoni cables with connector			1587	1x	incl	
Cables	Cables Amphenol DC port 35 mm ² cable with connector, 2000 mm			1588	1x	ncluded
Cables	Resolver + Temp. data cable for ENGIRO 260W / 3-phase motor controller, length: 2m			1666	1x	d in set
Cable glands M25 shielded Pflitsch blueglobe IP 69k			1378	Зx	÷	
Cable lugs DIN 4623435-8			1332	Зx		