


205W-08052-ABC

water-cooled motor / generator with up to 46 kW continuous power



KEY FEATURES

- permanent magnet synchronous machine
- water-cooled
- high peak power for motor applications
- convincing cost-benefit ratio
- recommended voltage range from 300V to 850V
- delivery with controller possible
- various mechanical interfaces available

Hc

205W-08052-ABC

Page: 2

Version: 010

Table of Content



Section	Page
Technical Data Machine	3
Technical Drawings Machine	4
Characteristics Machine – 400V	5
Characteristics Machine – 700V	6

Technical Data Machine



Torque $T_{\rm nom}$ Power $P_{\rm nom}$ Speed $n_{\rm nom}$ Phase rms-current $I_{\rm nom}$ Battery voltage (DC) $U_{\rm nom}$ Electric frequency $f_{\rm el,nom}$ Power factor $\cos(\varphi)$		82 30 3410 93 ^{1,2)} 400 227			
Speed n_{nom} Phase rms-current I_{nom} Battery voltage (DC) U_{nom} Electric frequency $f_{\text{el,nom}}$ Power factor $\cos(\varphi)$		3410 93 ^{1,2)} 400 227		6000 82 ^{1,2)}	rpm
Phase rms-current I_{nom} Battery voltage (DC) U_{nom} Electric frequency $f_{el,\text{nom}}$ Power factor $\cos(\phi)$		93 ^{1,2)} 400 227		821,2)	
Battery voltage (DC) U_{nom} Electric frequency $f_{el,\text{nom}}$ Power factor $\cos(\varphi)$		400 227			۸
Electric frequency $f_{el, nom}$ Power factor $\cos(\phi)$		227		700	A
Power factor $\cos(\phi)$					V
Power factor $cos(\phi)$				400	Hz
Maximal Values (S2, 10s, c		0.75		0.69	
	cooling as s	specified bel	ow)		
Torque T_{\max}		188		188	Nm
Power P _{max}		49		88	kW
Phase rms-current I_{max}		2402)		2402)	А
Battery voltage (DC) U_{max}	850			V	
Speed n_{\max}				8000	rpm
Electric frequency $f_{el, \text{ max}}$				533	Hz
Electric	al Data				
Number of phases				3	
Number of pole pairs	4				
Maximal efficiency	96			%	
T/I constant (I <i<sub>nom)</i<sub>	0.92		Nm/A _{rms}		
U/n constant (AC) at a temperature of 30°C	rms:	63.5	peak:	108	V/(1000rpm
K _e constant (AC) at a temperature of 30°C	rms: 0.152 peak: 0.258			V/(rad*s-1)	
Addition	nal Data				
Weight (w/o cables)	see page 4				
Rotor moment of inertia	0.0123			kg*m²	
Protection category	IP6K9K³)				
Maximal motor temperature	140			°C	
Allowed ambient temperature	-20 45 ⁴⁾			°C	
Cooling (medium, flow rate, inlet temperature, pressure)	water/glycol 50/50, 8 l/min, ≤ 45°C, ≤ 0.5 bar				
Temperature monitoring	1 x KTY84-130				
Type approval	CE, EN 60034				
Customs tariff number	8501 5290				
Conne	ectors				
Power terminals	3 x M25 cable gland				
Signal connectors	M16, 10 Pin				
Cooling connectors	2 x ¾" / 19 mm				

 $^{^{\}rm 1)}\,\rm Nominal$ current strongly dependent on cooling as specified below.

²⁾ The cables must not exceed a temperature of 140 °C at any time. Temperature and service life depend on the installation condition.

³⁾ Please note that the IP6K9K rating is only valid if the machine is installed with suitable cable glands and an appropriate sealed interface at the drive side of the motor (flange and/or shaft). Please contact ENGIRO for further questions.

⁴⁾ other range on request

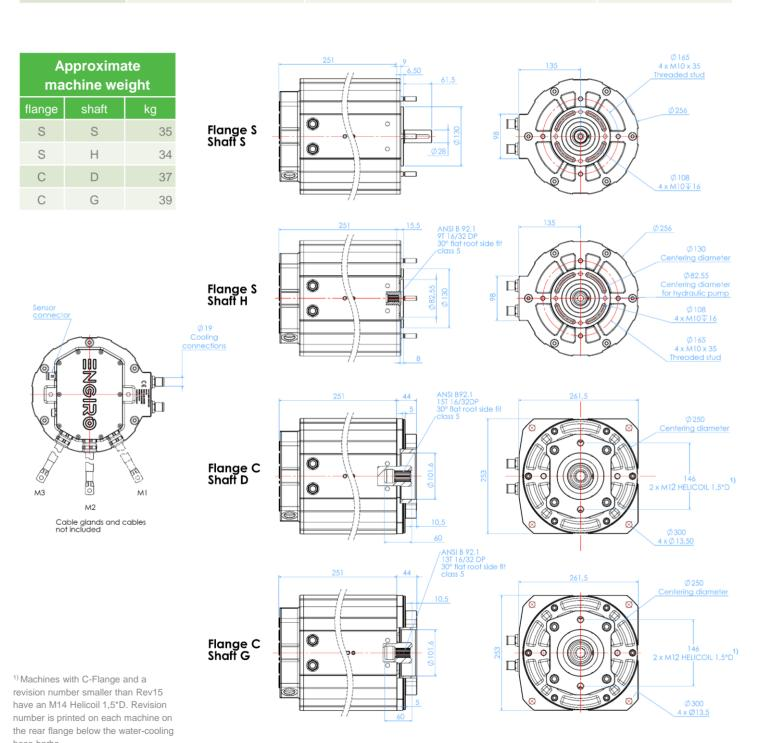
Page: 4

Version: 010

Technical Drawings



Available Type Variants					
type number	A: flange	B: shaft	C: position sensor		
205W-08052-	S: standard	S: cylindrical shaft with keyway Ø28mm	R: resolver (gain 0.5)		
	C: flange for fan without insert	H: hollow shaft with internal splines ANSI B 92.1 9T	F: resolver (gain 0.29)		
		D: hollow shaft with internal splines ANSI B 92.1 15T			
		G: hollow shaft with internal splines ANSI B 92.1 13T			

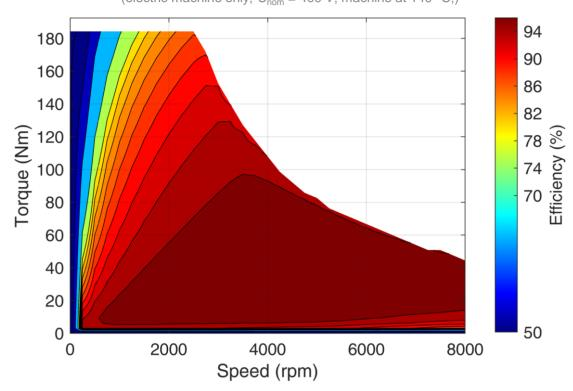


Page: 5 Version: 010

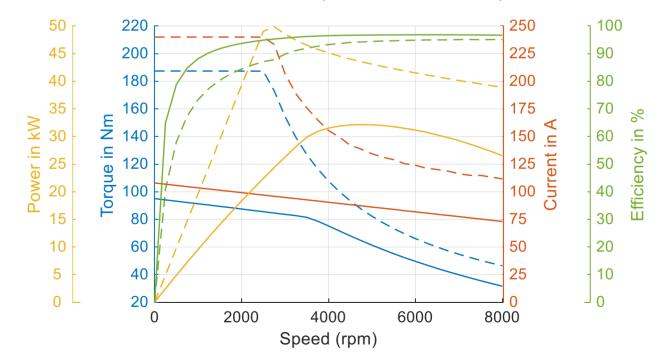
Characteristics Machine



Simulated Efficiency of Motor Application (electric machine only; $U_{\text{nom}} = 400 \text{ V}$; machine at 140 °C;)



Simulated Characteristic Motor Parameters $U_{\text{nom}} = 400 \text{ V}$ solid lines: continuous; dashed lines: maximum;



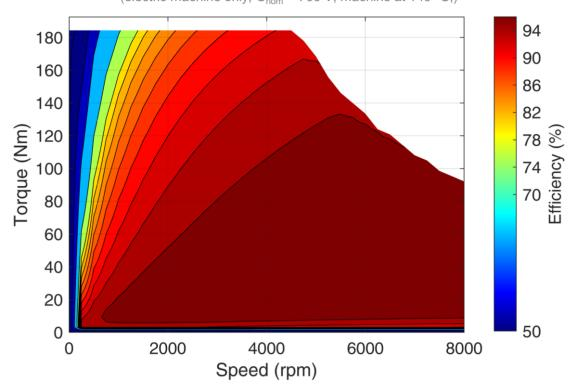
Page: 6

Version: 010

Characteristics Machine



Simulated Efficiency of Motor Application (electric machine only; $U_{\text{nom}} = 700 \text{ V}$; machine at 140 °C;)



Simulated Characteristic Motor Parameters $U_{\text{nom}} = 700 \text{ V}$ solid lines: continuous; dashed lines: maximum;

